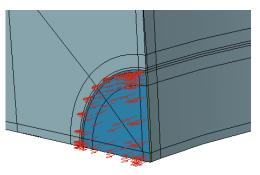


Assess the Influence of Residual Stresses on DaDT Predictions

Reliable prediction of crack growth and residual strength in metallic structures requires accurate computation of stress intensity factors. To make these challenging tasks more practical, StressCheck[®] provides a means for the computation of both the separated J-integral components J_{I} , J_{II} , J_{III} , and the corresponding stress intensity factors K_{I} , K_{II} , K_{III} for cracks in the presence of residual stresses.

Contour Integral Method with a Loaded Crack (CIM-LC)

As it is, in general, difficult to measure all six components of residual stress throughout a body, the robust contour integral method has been expanded to compute K_I with only the minimal required residual stress information^{*}. If the residual stress component normal to the crack face is known, it can be applied as a crack face pressure; any residual stress distribution can be represented by a formula as a function of local in-plane spatial variables and applied to the crack face.



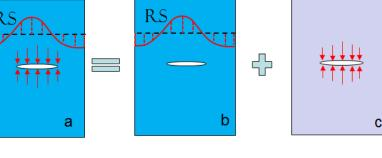
Formula-defined residual stress load applied to corner crack face of a finite element mesh

J-Integral for Residual Stresses

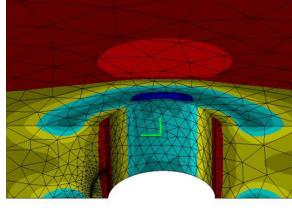
If the full residual stress distribution is known, the Jintegral can be used to calculate J_I , J_{II} , and J_{III}^{**} . New in StressCheck 10.1 is the capability to convert J into K, providing K_I , K_{II} , and K_{III} in a residual stress field.

 $J = \int_{\Gamma} \left(W \delta_{1i} - \sigma_{ij} \frac{\partial u_j}{\partial x_1} \right) n_i \, ds + \int_{\Gamma} \sigma_{ij} \frac{\partial \varepsilon_{ij}^0}{\partial x_1} \, dA = J_{\Gamma} + J_A$

 $K_I = \sqrt{\tilde{E}J_I}$ $K_{II} = \sqrt{\tilde{E}J_{II}}$ $K_{III} = \sqrt{2GJ_{III}}$



 $K_{1a} = K_{1b} + K_{1c} = 0 \rightarrow \textbf{K_{1b}} = \textbf{-K_{1c}}$



Corner crack defined by a spline in a residual stress field

*Pereira, J.P. and Duarte, C.A. (2006). *The Contour Integral Method for Loaded Cracks*, Communication in Numerical Methods in Engineering, Volume 22, pp 421-432. DOI: 10.1002/cnm.824

**Lei, Y., O'Dowd, N.P. and Webster, G.A. (2000). Fracture Mechanics Analysis of a Crack in a Residual Stress Field, International Journal of Fracture, Volume 106, pp 195-216.

***Tada, H. Stress Analysis of Cracks Handbook, Case 11.1.

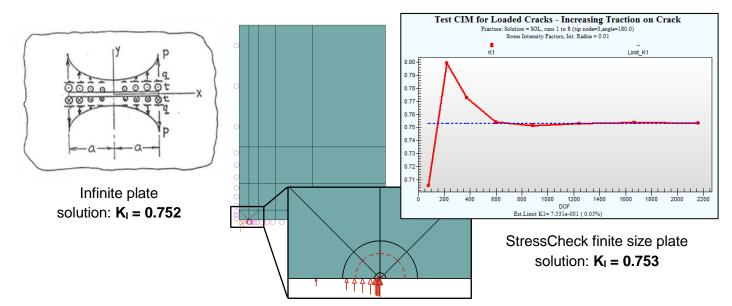
esrc Engineering Software Research & Development, Inc.

www.esrd.com



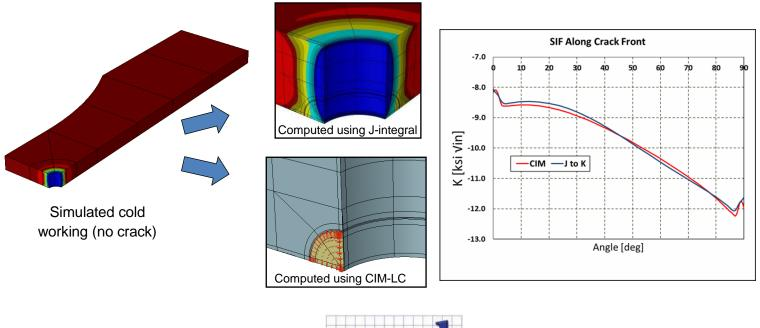
Comparison with Tada Handbook

Published exact solutions for stress intensity factors with loaded crack faces are available in the Tada Handbook^{***}, providing a benchmark for tools that compute stress intensity factors. The StressCheck solution matched the published solution for all cases considered. For example, consider a loaded crack with increasing pressure toward the crack tip.



Comparison of J-Integral and Contour Integral Method

The StressCheck Incremental Plasticity module was used to simulate the coldworking process of a fatigue test specimen, producing the complete residual stress tensor throughout the specimen. The residual stresses were then transferred to a body with a 0.025" corner crack, and used as input for linear analyses leading to stress intensity factor computation by the J-integral and by the contour integral method with a loaded crack face. Both methods provided results which are very close to each other.



www.esrd.com



Engineering Software Research & Development, Inc. • 111 West Port Plaza, Suite 825 • St. Louis, MO 63146